50Ω 885 to 915 MHz

The Big Deal

- · Low phase noise and spurious
- Robust design and construction
- Small size 0.80" x 0.58" x 0.15"



CASE STYLE: DK801

Product Overview

The KSN-915A-119+ is a Frequency Synthesizer, designed to operate from 885 to 915 MHz for base station application. The KSN-915A-119+ is packaged in a metal case (size of 0.80" x 0.58" x 0.15") to shield against unwanted signals and noise.

Key Features

Feature	Advantages
Low phase noise and spurious: • Phase Noise: -110 dBc/Hz typ. @ 10 kHz offset • Comparison Spurious: -88 dBc typ. • Reference Spurious: -101 dBc typ.	Low phase noise and spurious improve system EVM (Error Vector Magnitude).
Robust design and construction	To enhance the robustness of KSN-915A-119+, each internal component is secured to the substrate with chip bonder, thereby eliminating the risk of tombstoning during subsequent solder reflow operations by the customer.
Small size, 0.80" x 0.58" x 0.15"	The small size enables the KSN-915A-119+ to be used in compact designs.





Notes: 1. Performance and quality attributes and conditions not expressly stated in this specification sheet are intended to be excluded and do not form a part of this specification sheet. 2. Electrical specifications and performance data contained herein are based on Mini-Circuit's applicable established test performance criteria and measurement instructions. 3. The parts covered by this specification sheet are subject to Mini-Circuit's applicable established test performance data contained herein are durated by the specification sheet are subject to Mini-Circuit's applicable established test performance are entitled to the rights and benefits contained therein. For a full statement of the Standard Terms' and the exclusive rights and remedies thereunder, please visit Mini-Circuit's website at www.minicircuits.com/MCLStore/terms.jsp.

Surface Mount Frequency Synthesizer

50Ω 885 to 915 MHz

Features

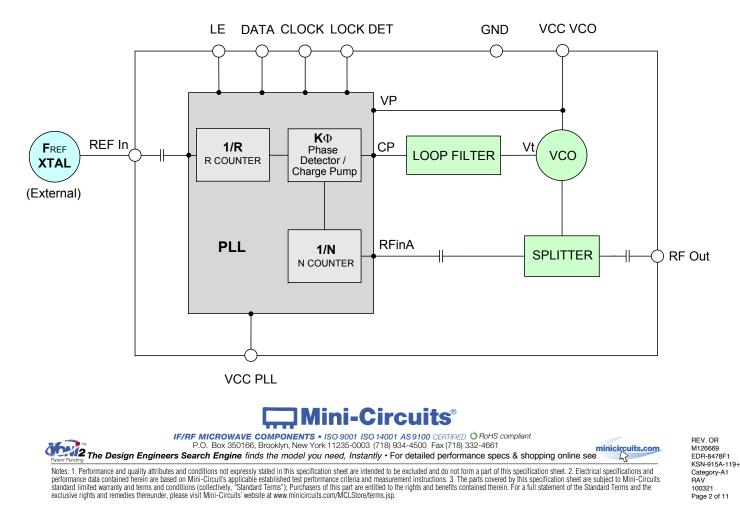
- Integrated VCO + PLL
- Low phase noise and spurious
- Robust design and construction
- Low operating voltage (VCC VCO=+5V, VCC PLL=+5V)
- Small size 0.80" x 0.58" x 0.15"

Applications

Base station

General Description

The KSN-915A-119+ is a Frequency Synthesizer, designed to operate from 885 to 915 MHz for base station application. The KSN-915A-119+ is packaged in a metal case (size of 0.80" x 0.58" x 0.15") to shield against unwanted signals and noise. To enhance the robustness of KSN-915A-119+, each internal component is secured to the substrate with chip bonder, thereby eliminating the risk of tombstoning during subsequent solder reflow operations by the customer.



Simplified Schematic



+ RoHS compliant in accordance with EU Directive (2002/95/EC)

The +Suffix has been added in order to identify RoHS Compliance. See our web site for RoHS Compliance methodologies and qualifications.



KSN-915A-119+

Electrical Specifications (over operating temperature -40°C to +85°C)

Parameters		Test Conditions	Min.	Тур.	Max.	Units		
Frequency Range		-	885	-	915	MHz		
Step Size		-	-	1000	-	kHz		
Settling Time		Within ± 1 kHz	-	10	-	mSec		
Output Power		-	-2	1	+3	dBm		
		@ 100 Hz offset	-	-90	-			
		@ 1 kHz offset	-	-92	-84			
SSB Phase Noise		@ 10 kHz offset	-	-110	-104	dBc/Hz		
		@ 100 kHz offset	-	-137	-130			
		@ 1 MHz offset	-	-156	-151			
Integrated SSB Phase Noise)	@100Hz - 1MHz	-	-46	-	dBc		
Reference Spurious Suppres	ssion	Ref. Freq. 15 MHz	-	-101	-80			
Comparison Spurious Suppr	ession	Step Size 1000 kHz	-	-88	-75			
Non - Harmonic Spurious Su	ippression	-	-	-90	-	dBc		
Harmonic Suppression		-	-	-28	-22	1		
VCO Supply Voltage		5.00	+4.75	+5.00	+5.25	v		
PLL Supply Voltage		5.00	+4.75	+5.00	+5.25			
VCO Supply Current		-	-	33	40			
PLL Supply Current		-	-	10	17	– mA		
	Frequency	15 (square wave)	-	15	-	MHz		
Reference Input	Amplitude	1	-	1	-	V _{P-P}		
(External)	Input impedance	-	-	100	-	KΩ		
	Phase Noise @ 1 kHz offset	-	-	-140	-	dBc/Hz		
RF Output port Impedance		-	-	50	-	Ω		
	Input high voltage	-	4.20	-	-	V		
Input Logic Level	Input low voltage	-	-	-	0.95	V		
Digital Look Datast	Locked	-	4.35	-	5.25	V		
Digital Lock Detect	Unlocked	-	-	-	0.40	V		
Frequency Synthesizer PLL		-	ADF4113					
PLL Programming		-	3-wire serial 5V CMOS					
	F_Register	-	(MSB) 010	(MSB) 010111111000000010010010 (LSB)				
Register Map @ 915 MHz	N_Register	-	(MSB) 0010	0000001110	0010000110	I (LSB)		
	R_Register	-	(MSB) 000	(MSB) 00010000000000000111100 (LSB)				

Absolute Maximum Ratings

Parameters	Ratings				
VCO Supply Voltage	6V				
PLL Supply Voltage	6V				
VCO Supply Voltage to PLL Supply Voltage	-0.3V to +5.5V				
Reference Frequency Voltage	-0.3Vmin, VCC PLL +0.3Vmax				
Data, Clock, LE Levels	-0.3Vmin, VCC PLL +0.3Vmax				
Operating Temperature	-40°C to +85°C				
Storage Temperature	-55°C to +100°C				

Permanent damage may occur if any of these limits are exceeded



IF/RF MICROWAVE COMPONENTS • ISO 9001 ISO 14001 AS 9100 CERTIFIED O RoHS compliant P.O. Box 350166, Brooklyn, New York 11235-0003 (718) 934-4500 Fax (718) 332-4661 The Design Engineers Search Engine finds the model you need, Instantly • For detailed performance specs & shopping online see



Notes: 1. Performance and quality attributes and conditions not expressly stated in this specification sheet are intended to be excluded and do not form a part of this specification sheet. 2. Electrical specifications and performance data contained herein are based on Mini-Circuit's applicable established test performance criteria and measurement instructions. 3. The parts covered by this specification sheet are subject to Mini-Circuit's applicable established test performance or their and reas unternet in the rights and terms and conditions, for a full statement of the Standard Terms', Purchasers of this part are entitled to the rights and benefits contained therein. For a full statement of the Standard Terms and the exclusive rights and remedies thereunder, please visit Mini-Circuit's website at www.minicircuits.com/MCLStore/terms.jsp.

Typical Performance Data

FREQUENCY	POWER OUTPUT			VCO CURRENT			PLL CURENT		
(MHz)		(dBm)			(mA)			(mA)	
	-45°C	+25°C	+85°C	-45°C	+25°C	+85°C	-45°C	+25°C	+85°C
885	0.60	0.79	0.79	32.49	33.85	34.80	8.74	10.81	12.66
888	0.60	0.79	0.78	32.48	33.85	34.80	8.78	10.84	12.70
891	0.60	0.79	0.78	32.47	33.85	34.80	8.81	10.87	12.73
894	0.60	0.78	0.79	32.46	33.84	34.81	8.83	10.91	12.76
897	0.61	0.79	0.79	32.45	33.84	34.81	8.82	10.90	12.75
900	0.61	0.79	0.80	32.45	33.83	34.82	8.80	10.87	12.72
903	0.62	0.80	0.80	32.44	33.83	34.82	8.79	10.86	12.71
906	0.63	0.81	0.82	32.42	33.82	34.82	8.82	10.89	12.74
909	0.64	0.82	0.83	32.41	33.82	34.82	8.85	10.92	12.77
912	0.64	0.82	0.83	32.40	33.82	34.82	8.81	10.88	12.73
915	0.64	0.82	0.83	32.38	33.81	34.82	8.76	10.84	12.69

FREQUENCY		HARMONICS (dBc)						
(MHz)		F2			F3			
	-45°C	+25°C	+85°C	-45°C	+25°C	+85°C		
885	-27.31	-28.17	-29.37	-47.45	-48.72	-50.58		
888	-27.29	-28.18	-29.39	-47.89	-49.61	-51.42		
891	-27.35	-28.20	-29.40	-48.07	-49.92	-51.91		
894	-27.41	-28.22	-29.42	-48.25	-50.23	-52.41		
897	-27.61	-28.38	-29.56	-48.28	-50.28	-52.29		
900	-27.87	-28.62	-29.76	-48.23	-50.19	-51.86		
903	-28.15	-28.87	-29.99	-48.41	-50.20	-51.54		
906	-28.44	-29.16	-30.26	-49.03	-50.37	-51.44		
909	-28.74	-29.45	-30.53	-49.66	-50.55	-51.33		
912	-28.97	-29.69	-30.74	-50.62	-51.46	-52.00		
915	-29.19	-29.92	-30.95	-51.58	-52.37	-52.67		



IF/RF MICROWAVE COMPONENTS • ISO 9001 ISO 14001 AS 9100 CERTIFIED O RoHS compliant P.O. Box 350166, Brooklyn, New York 11235-0003 (718) 934-4500 Fax (718) 332-4661 The Design Engineers Search Engine finds the model you need, Instantly • For detailed performance specs & shopping online see

Notes: 1. Performance and quality attributes and conditions not expressly stated in this specification sheet are intended to be excluded and do not form a part of this specification sheet. 2. Electrical specifications and performance data contained herein are based on Mini-Circuit's applicable established test performance criteria and measurement instructions. 3. The parts covered by this specification sheet are subject to Mini-Circuit's standard Terms'); Purchasers of this part are entitled to the rights and benefits contained therein. For a full statement of the Standard Terms and the exclusive rights and remedies thereunder, please visit Mini-Circuit's website at www.minicircuits.com/MCLStore/terms.jsp.

FREQUENCY	PHASE NOISE (dBc/Hz) @OFFSETS								
(MHz)	+25°C								
, ,	100Hz	1kHz	10kHz	100kHz	1MHz				
885	-91.81	-92.62	-111.07	-137.33	-156.83				
888	-92.18	-91.01	-111.28	-137.46	-157.00				
891	-92.12	-92.00	-111.01	-137.47	-156.99				
894	-92.05	-92.98	-110.74	-137.49	-156.98				
897	-90.52	-93.31	-110.54	-137.45	-157.00				
900	-88.26	-93.30	-110.38	-137.40	-157.03				
903	-87.16	-93.26	-110.23	-137.38	-157.03				
906	-88.41	-93.15	-110.10	-137.43	-156.95				
909	-89.65	-93.04	-109.98	-137.49	-156.88				
912	-89.32	-93.12	-109.97	-137.30	-156.76				
915	-88.98	-93.19	-109.95	-137.10	-156.64				

FREQUENCY	PH	ASE NOIS) @OFFSE	TS	FREQUENCY	PH	ASE NOIS	E (dBc/Hz) @OFFSE	тѕ
(MHz)			-45°C			(MHz)			+85°C		
	100Hz	1kHz	10kHz	100kHz	1MHz		100Hz	1kHz	10kHz	100kHz	1MHz
885	-88.24	-93.31	-107.58	-134.28	-154.30	885	-92.61	-93.56	-110.18	-135.83	-155.53
888	-88.25	-93.04	-107.23	-134.17	-154.24	888	-89.58	-93.12	-109.83	-135.69	-155.45
891	-90.79	-92.50	-107.37	-134.15	-154.23	891	-90.18	-93.16	-109.56	-135.78	-155.53
894	-93.33	-91.95	-107.50	-134.13	-154.22	894	-90.77	-93.21	-109.28	-135.86	-155.61
897	-92.69	-91.14	-107.65	-134.08	-154.13	897	-92.00	-93.43	-109.17	-135.96	-155.65
900	-90.45	-90.21	-107.80	-134.02	-154.01	900	-93.56	-93.74	-109.14	-136.07	-155.65
903	-88.85	-89.52	-107.87	-133.94	-153.90	903	-93.95	-93.99	-109.10	-136.11	-155.65
906	-88.53	-89.36	-107.79	-133.80	-153.85	906	-92.02	-94.09	-109.04	-136.01	-155.64
909	-88.20	-89.19	-107.70	-133.67	-153.80	909	-90.09	-94.20	-108.98	-135.92	-155.62
912	-88.70	-88.69	-107.81	-133.56	-153.64	912	-90.45	-93.31	-109.04	-135.87	-155.56
915	-89.20	-88.18	-107.92	-133.45	-153.48	915	-90.81	-92.42	-109.09	-135.82	-155.49



IF/RF MICROWAVE COMPONENTS • ISO 9001 ISO 14001 AS 9100 CERTIFIED O RoHS compliant P.O. Box 350166, Brooklyn, New York 11235-0003 (718) 934-4500 Fax (718) 332-4661 The Design Engineers Search Engine finds the model you need, Instantly • For detailed performance specs & shopping online see

e minicircuits.com

Notes: 1. Performance and quality attributes and conditions not expressly stated in this specification sheet are intended to be excluded and do not form a part of this specification sheet. 2. Electrical specifications and performance data contained herein are based on Mini-Circuit's applicable established test performance criteria and measurement instructions. 3. The parts covered by this specification sheet are ubject to Mini-Circuit's standard limited warranty and terms and conditions (collectively, "Standard Terms"); Purchasers of this part are entitled to the rights and benefits contained therein. For a full statement of the Standard Terms and the exclusive rights and remedies thereunder, please visit Mini-Circuit's website at www.minicircuits.com/MCLStore/terms.jsp.

COMPARISON SPURIOUS ORDER	COMPARISON SPURIOUS @Fcarrier 885MHz+(n*Fcomparison) (dBc) note 1				COMPARISON SPURIOUS @Fcarrier 900MHz+(n*Fcomparison) (dBc) note 1			COMPARISON SPURIOUS @Fcarrier 915MHz+(n*Fcomparison) (dBc) note 1		
n	-45°C	+25°C	+85°C	-45°C	+25°C	+85°C	-45°C	+25°C	+85°C	
-5	-99.49	-104.71	-115.36	-99.87	-101.03	-107.34	-101.20	-102.84	-106.66	
-4	-99.78	-101.96	-110.78	-101.19	-98.20	-105.35	-102.25	-99.92	-104.86	
-3	-101.54	-97.56	-107.77	-102.99	-94.07	-108.18	-102.81	-96.11	-106.85	
-2	-104.66	-92.04	-102.98	-102.59	-89.21	-103.71	-96.74	-91.54	-103.28	
-1	-96.19	-85.89	-98.75	-92.92	-83.12	-94.53	-88.57	-85.08	-97.59	
0 ^{note 2}	-	-	-	-	-	-	-	-	-	
+1	-98.61	-85.13	-102.65	-90.83	-82.20	-93.23	-86.16	-84.03	-100.50	
+2	-102.67	-90.73	-112.01	-95.54	-87.62	-100.42	-90.57	-89.81	-104.68	
+3	-109.29	-95.40	-125.34	-99.02	-91.15	-102.07	-94.29	-93.39	-108.21	
+4	-113.75	-98.30	-118.37	-101.94	-94.14	-102.02	-96.56	-95.94	-105.05	
+5	-113.55	-100.06	-113.31	-102.78	-95.56	-103.10	-98.03	-97.71	-107.42	

Note 1: Comparison frequency 1000 kHz

Note 2: All spurs are referenced to carrier signal (n=0).

REFERENCE SPURIOUS ORDER	REFERENCE SPURIOUS @Fcarrier 885MHz+(n*Freference) (dBc) note 3				REFERENCE SPURIOUS @Fcarrier 900MHz+(n*Freference) (dBc) note 3			REFERENCE SPURIOUS @Fcarrier 915MHz+(n*Freference) (dBc) note 3		
n	-45°C	+25°C	+85°C	-45°C	+25°C	+85°C	-45°C	+25°C	+85°C	
-5	-97.67	-98.41	-114.13	-100.18	-98.36	-111.96	-99.95	-97.78	-110.62	
-4	-99.22	-98.88	-108.74	-98.57	-97.30	-108.61	-96.67	-96.53	-104.48	
-3	-104.58	-100.90	-106.71	-102.83	-100.32	-108.37	-106.98	-99.29	-108.77	
-2	-101.72	-102.42	-108.76	-100.93	-101.19	-110.12	-101.31	-100.86	-122.93	
-1	-100.52	-106.29	-117.88	-107.07	-103.44	-105.57	-100.91	-102.95	-107.84	
0 ^{note 4}	-	-	-	-	-	-	-	-	-	
+1	-113.52	-108.35	-106.32	-98.92	-99.50	-112.89	-103.54	-101.33	-112.45	
+2	-103.17	-103.61	-106.98	-106.51	-101.71	-118.28	-100.94	-102.75	-111.47	
+3	-108.93	-107.96	-112.48	-100.52	-104.96	-107.68	-100.36	-105.47	-106.83	
+4	-97.67	-98.24	-100.09	-98.15	-97.53	-100.84	-98.27	-97.30	-98.94	
+5	-100.03	-100.31	-101.67	-98.05	-98.77	-103.32	-95.94	-99.92	-100.91	

Note 3: Reference frequency 15 MHz

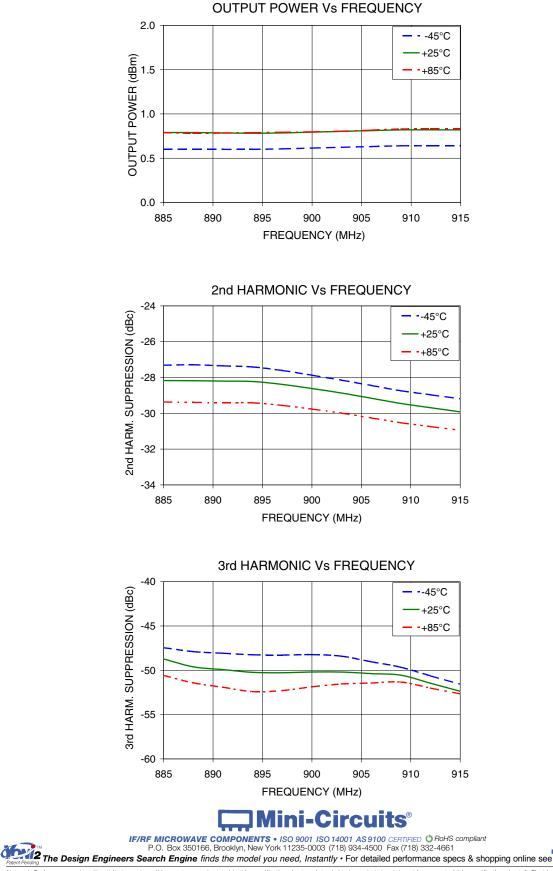
Note 4: All spurs are referenced to carrier signal (n=0).



IF/RF MICROWAVE COMPONENTS • ISO 9001 ISO 14001 AS 9100 CERTIFIED O RoHS compliant P.O. Box 350166, Brooklyn, New York 11235-0003 (718) 934-4500 Fax (718) 332-4661 The Design Engineers Search Engine finds the model you need, Instantly • For detailed performance specs & shopping online see

e minicircuits.com

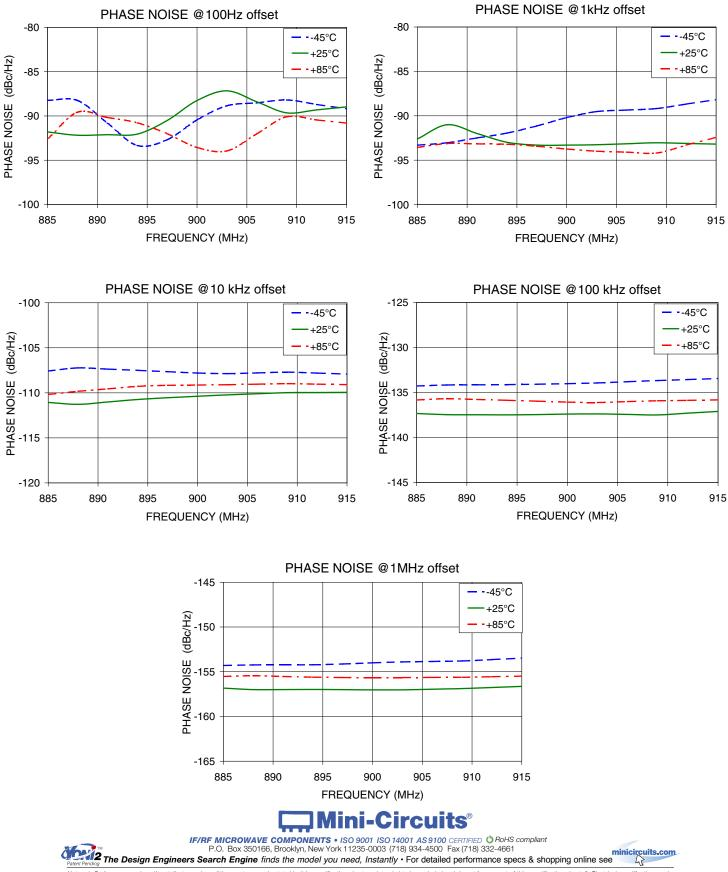
Notes: 1. Performance and quality attributes and conditions not expressly stated in this specification sheet are intended to be excluded and do not form a part of this specification sheet. 2. Electrical specifications and performance data contained herein are based on Mini-Circuit's applicable established test performance criteria and measurement instructions. 3. The parts covered by this specification sheet are subject to Mini-Circuit's estandard limited warranty and terms and conditions, (collectively, "Standard Terms"), Purchasers of this part are entitled to the rights and benefits contained therein. For a full statement of the Standard Terms and the exclusive rights and remedies thereunder, please visit Mini-Circuit's website at www.minicircuits.com/MCLStore/terms.jsp.



e minicircuits.com

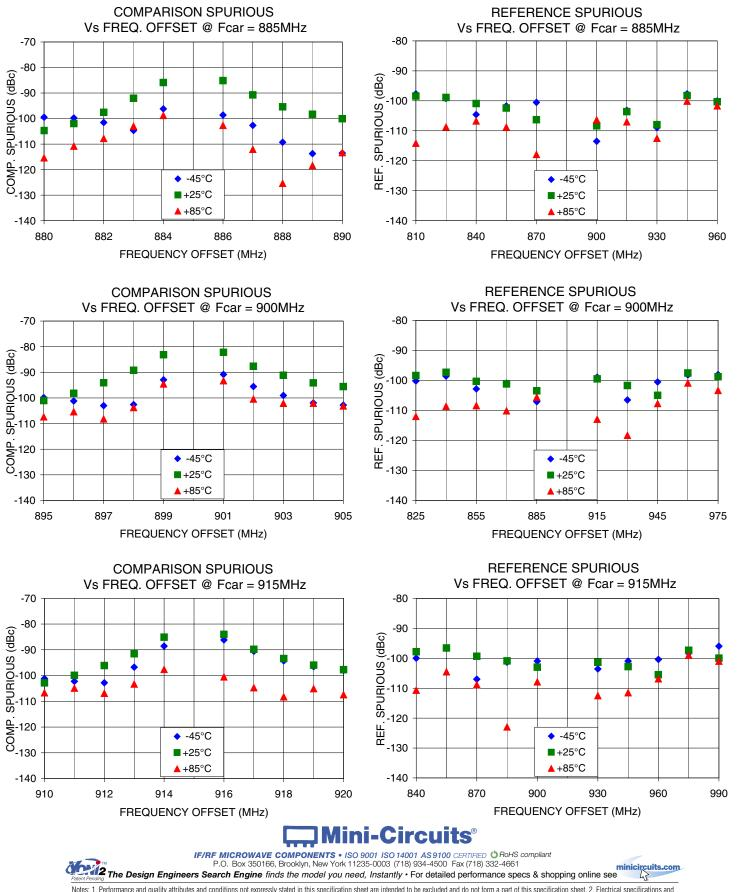
Notes: 1. Performance and quality attributes and conditions not expressly stated in this specification sheet are intended to be excluded and do not form a part of this specification sheet. 2. Electrical specifications and performance data contained herein are based on Mini-Circuit's applicable established test performance criteria and measurement instructions. 3. The parts covered by this specification sheet are subject to Mini-Circuit's standard Terms'); Purchasers of this part are entitled to the rights and benefits contained therein. For a full statement of the Standard Terms and the exclusive rights and remedies thereunder, please visit Mini-Circuit's website at www.minicircuits.com/MCLStore/terms.jsp.

KSN-915A-119+



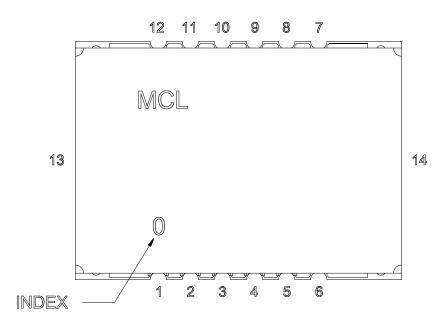
Notes: 1. Performance and quality attributes and conditions not expressly stated in this specification sheet are intended to be excluded and do not form a part of this specification sheet. 2. Electrical specifications and performance data contained herein are based on Mini-Circuit's applicable established test performance criteria and measurement instructions. 3. The parts covered by this specification sheet are subject to Mini-Circuit's standard limited warranty and terms and conditions (collectively, "Standard Terms"); Purchasers of this part are entitled to the rights and benefits contained therein. For a full statement of the Standard Terms"); Purchasers of this part are entitled to the rights and benefits contained therein. For a full statement of the Standard Terms and the exclusive rights and remedies thereunder, please visit Mini-Circuit's website at www.minicircuits.com/MCLStore/terms.jsp.

KSN-915A-119+



Notes: 1. Performance and quality attributes and conditions not expressly stated in this specification sheet are intended to be excluded and do not form a part of this specification sheet. 2. Electrical specifications and performance data contained herein are based on Mini-Circuit's applicable established test performance criteria and measurement instructions. 3. The parts covered by this specification sheet are subject to Mini-Circuit's splicable established test performance criteria and measurement instructions. 3. The parts covered by this specification sheet are subject to Mini-Circuit's splicable established test performance criteria and measurement instructions. 3. The parts covered by this specification sheet are subject to Mini-Circuit's exclusive rights and conditions (collectively, "Standard Terms"); Purchasers of this part are entitled to the rights and benefits contained therein. For a full statement of the Standard Terms and the exclusive rights and remedies thereunder, please visit Mini-Circuit's website at www.minicircuits.com/MCLStore/terms.jsp.

Pin Configuration



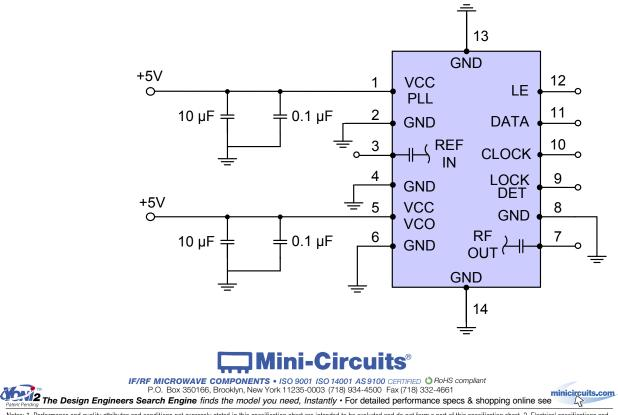
KSN-915A-119+

Pin Connection

Pin Number	Function
1	VCC PLL
2	GND
3	REF IN
4	GND
5	VCC VCO
6	GND
7	RF OUT
8	GND
9	LOCK DET
10	CLOCK
11	DATA
12	LE
13	GND
14	GND

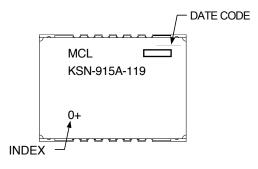
Recommended Application Circuit

Note: REF IN and RF OUT ports are internally AC coupled.



Notes: 1. Performance and quality attributes and conditions not expressly stated in this specification sheet are intended to be excluded and do not form a part of this specification sheet. 2. Electrical specifications and performance data contained herein are based on Mini-Circuit's applicable established test performance criteria and measurement instructions. 3. The parts covered by this specification sheet are subject to Mini-Circuit's standard Terms'); Purchasers of this part are entitled to the rights and benefits contained therein. For a full statement of the Standard Terms and the exclusive rights and remedies thereunder, please visit Mini-Circuit's website at www.minicircuits.com/MCLStore/terms.jsp.

Device Marking



Additional Detailed Technical Information

Additional information is available on our web site. To access this information enter the model number on our web site home page.

Case Style: DK801

Tape & Reel: TR-F28

Suggested Layout for PCB Design: PL-249

Evaluation Board: TB-567+

Environment Ratings: ENV03T2



IF/RF MICROWAVE COMPONENTS • ISO 9001 ISO 14001 AS 9100 CERTIFIED © RoHS compliant P.O. Box 350166, Brooklyn, New York 11235-0003 (718) 934-4500 Fax (718) 332-4661 The Design Engineers Search Engine finds the model you need, Instantly • For detailed performance specs & shopping online see

bing online see

Notes: 1. Performance and quality attributes and conditions not expressly stated in this specification sheet are intended to be excluded and do not form a part of this specification sheet. 2. Electrical specifications and performance data contained herein are based on Mini-Circuit's applicable established test performance criteria and measurement instructions. 3. The parts covered by this specification sheet are subject to Mini-Circuit's splicable established test performance there are entitled to the rights and benefits contained therein. For a full statement of the Standard Terms''s percentage of this part are entitled to the rights and benefits contained therein. For a full statement of the Standard Terms' and the exclusive rights and remedies thereunder, please visit Mini-Circuit's website at www.minicircuits.com/MCLStore/terms.jsp.